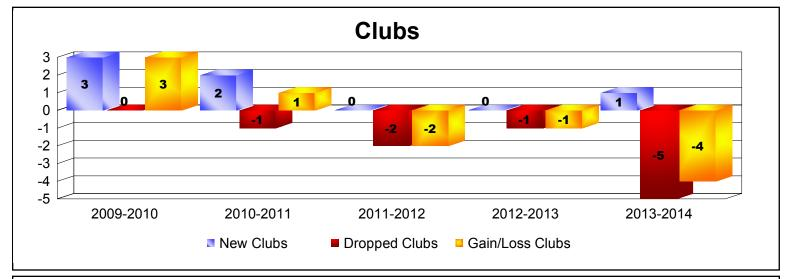
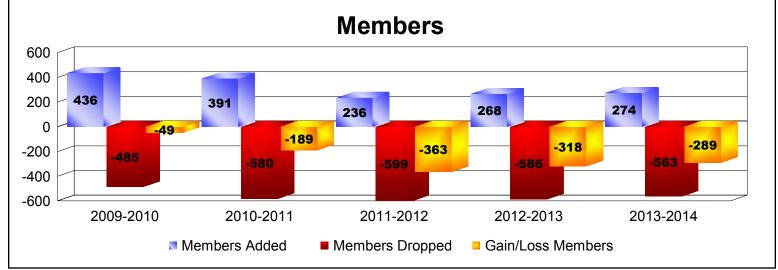
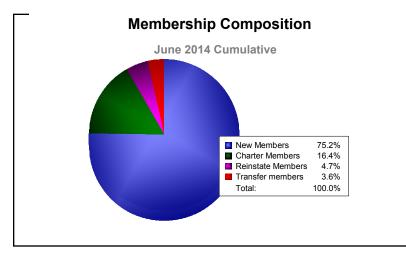
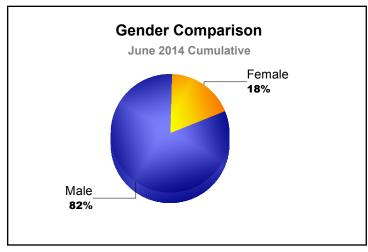
District 108 YB As of June 2014 Cumulative

Year	New Clubs	Dropped Clubs	Gain/ Loss Clubs	New Members	Charter Members	Reinstate Members	Transfer Members	Total Member Added	Total Members Dropped	Gain/ Loss Members
2009-2010	3	0	3	304	90	22	20	436	-485	-49
2010-2011	2	-1	1	298	60	7	26	391	-580	-189
2011-2012	0	-2	-2	209	0	12	15	236	-599	-363
2012-2013	0	-1	-1	231	0	13	24	268	-586	-318
2013-2014	1	-5	-4	206	45	13	10	274	-563	-289
Average	1	-2	-1	250	39	13	19	321	-563	-242









MBR0065 Page 1 of 1 9/2/2014 12:29:44PM